

Hall Effect Base Linear Current Sensor

Features:

- Diameter 9.0mm conductor through hole
- Output voltage proportional to AC and DC current
- Wide sensing current range 0~100A at 5V volt
- High sensitivity 20mV/A
- Wide operating voltage range 3.0~12 V.
- Low operating current 3mA
- Isolation voltage 4000V
- Ratiometric output from supply voltage
- 23K Hz Bandwidth
- Two bronze sticks for easy soldering on PCB

Functional Description:



The Winson WCS1600 current sensor provides economical and precise solution for both DC and AC current sensing in industrial, commercial and communications systems. The unique package provides easy implementation without breaking original system and makes current sensing possible. Typical applications include motor control, load detection and management, over-current fault detection and any intelligent power management system etc...


The WCS1600 consists of a precise, low-temperature drift linear hall sensor IC with temperature compensation circuit and a diameter 9.0mm through hole. Users can use system's own electric wire by pass it through this hole to measure passing current. This design allows system designers to monitor any current path without breaking or changing original system layout at all. Any current flowing through this hole will generate a magnetic field which is sensed by the integrated Hall IC and converted into a proportional voltage.

The terminals of the conductive path are electrically isolated from the sensor leads. This allows the WCS1600 current sensor to be used in applications requiring electrical isolation without the use of opto-isolators or other costly isolation techniques and make system more competitive in cost.



WCS1600

(Vdd=5\))



- | 0.3V 0A +A

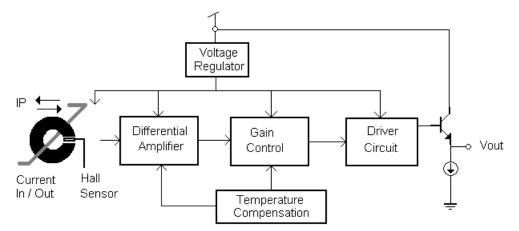
ABSOLUTE MAXIMUM RATING

Supply Voltage, Vdd 14V
Pass Through Wire Diameter 9.0mm
Output Current Sink 0.4mA
Output Current Source 2mA
Basic Isolation Voltage 4000 V
Operating Temperature Range Ta -20°C to +125°C
Storage Temperature Range Ts65°C to +150°C
Power Dissipation Pd 1 W

Order Information

		(: 4 4 4 7)			
Part No.	Sensitivity	Current range			
WCS1600	20 mV/A	DC: ±0~100 A			
		AC: rms 70 A			

Function Block:





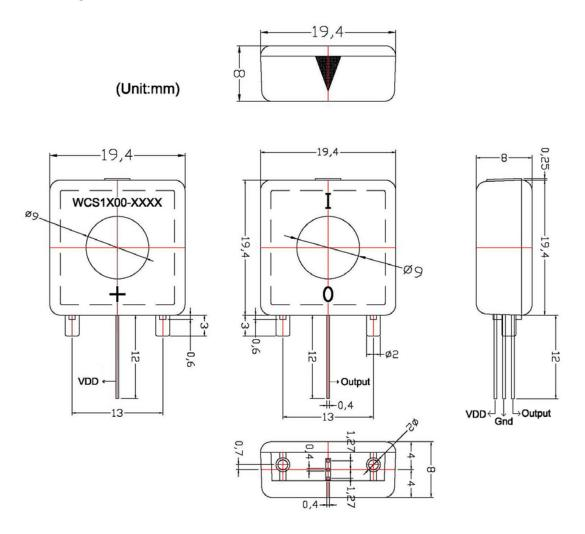
WCS1600

Electrical Characteristics:			(T=+25°C, Vdd=5.0V)			
Characteristic	Symbol	Test Conditions	Min	Тур	Max	Units
Supply Voltage	Vdd	_	3.0	—	12	V
Supply Current	Isupply	IP =0 A		3.5	6.0	mA
Zero Current Vout	V0G	IP =0 A	2.4	2.5	2.6	V
Conductor Through Hole			_	8.7		mm
Sensitivity	WCS1600	IP= +-10 A	17	20	23	mV/A
Bandwidth	BW		—	23	—	kHz
Measurable Current Range	WCS1600	Vdd=5V (DC)	-	±100	—	٨
		Vdd=5V (AC RMS)	-	70	—	A
Temperature Drift	∆Vout	Ip =0 A	—	±0.3	_	mV/°C

1.All output-voltage measurements are made with a voltmeter having an input impedance of at least $100 k\Omega$

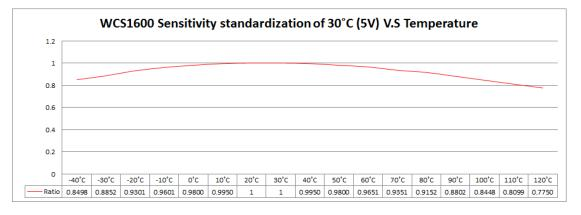
2. Do not apply any load on output pin, it will degrade IC's performance.

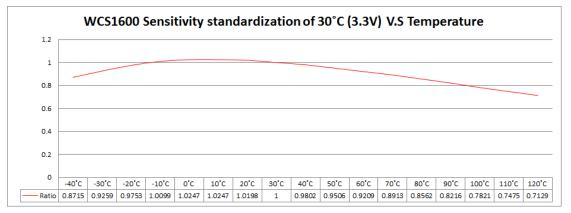
Package Information:

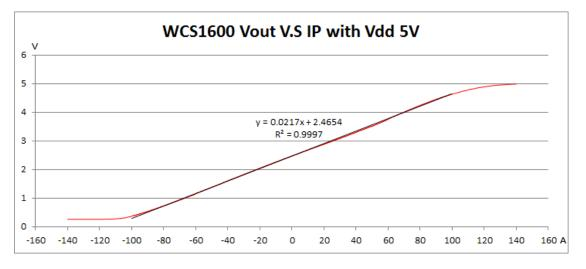




Characteristic Diagrams: WCS1600:









WCS1600

